

Acoustic Product Specification

Product Number: WST-1203UX



Release | Revision: D/2019

CONTENTS

This document contains the technical specifications for the electromagnetic buzzer.

Page 1

Specifications

Mechanical Characteristics

Page 2

Environment Test

Reliability Test

Page 3

Recommended Temperature Profile

Inspection Fixture

Page 4

Frequency Response Curve

Page 5

Dimensions

Page 6

Packing

Specifications			
Item	Unit	Specification	Condition
Rated Voltage	VDC	3.0	
Operating Voltage	VDC	2.0 ~ 4.0	
Mean Current	mA	30 Max	At rated voltage
Sound Output	dBA	82	At 10cm at rated voltage
Rated Frequency	Hz	2300 ±400	
Operating Temp	°C	-40 ~ +70	
Storage Temp	°C	-40 ~ +70	
Dimension	mm	φ12.0×H7.5	See attached drawing
Weight	gram	2.0	
Material		PPO (Black)	
Terminal		PIN Type	See attached drawing
Environmental Protection Regulation		RoHS	

Test condition:

Temperature: +25±2 °C **Related humidity:** 65±5% **Air pressure:** 86-106KPa

	Mechanical Characteristics		
Item	Test condition	Evaluation standard	
Solderability	Lead terminals are immersed in rosin for 5 seconds and then immersed in the solder bath at +250±5°C for 3±0.5 seconds.		
Soldering Heat Resistance	Lead terminal are immersed in the soldering bath at +250±5°C for 2±0.5 seconds.	No interference in operation.	
Terminal Mechanical Strength	Apply the terminal with 1KG tension for 1 minute.	No damage and cutting off.	
Vibration	The part shall be subjected to a vibration cycle of 10Hz to 55Hz to 10Hz in a period of 1 minute. Total peak amplitude shall be 1.52mm(9.3G). The vibration test shall consist of 2 hours per axis in each three axes(X,Y,Z). Total 6 hours.	After the test, the part shall meet specifications without any damage in appearance and performance except SPL.	
Drop Test	The part only is dropped from a height of 75cm onto a 40mm thick wooden board 3 times in 3 axes(X,Y,Z). Total of 9 times.		



WST BUZZER

Acoustic Product Specification

Product Number: WST-1203UX



Release | Revision: D/2019

CONTENTS

This document contains the technical specifications for the electromagnetic buzzer.

Page 1

Specifications

Mechanical Characteristics

Page 2

Environment Test

Reliability Test

Page 3

Recommended Temperature Profile

Inspection Fixture

Page 4

Frequency Response Curve

Page 5

Dimensions

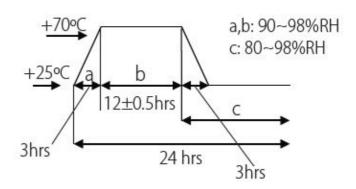
Page 6

Packing

Environment Test				
Item	Test condition	Evaluation standard		
High Temp. Test	The part is placed in a chamber at +70°C for 96 hours.	After the test, the part shall meet specifications		
Low Temp. Test	The part is placed in a chamber at -40°C for 96 hours.	in appearance and performance except		
Thermal Shock	The part shall be subjected to 10 cycles. Each cycle shall consist of: +70°C -40°C 30 min 60 min	SPL. After 4 hours at +25°C, the SPL should be in ±10dBA compared with initial one.		

Temp./Humidity Cycle

The part shall be subjected to 10 cycles. One cycle shall be 24 hours and consist of:



Reliability Test

Item	Test condition	Evaluation standard
Operating Life Test	Ordinary Temperature The part shall be subjected to 96 hours of continuous operation at +25°C±10°C.	After the test, the part shall meet specifications without any degradation in appearance and
	High Temperature The part shall be subjected to 72 hours of continuous operation at +70°C at 3.0V	performance except SPL. After 4 hours at +25°C the SPL should be in

Low Temperature

applied.

The part shall be subjected to 72 hours of continuous operation at -40°C at 3.0V applied.

High and Low Voltage

Applying 2.0 voltage and 4.0 voltage, available time 24 hours each.

Standard test condition:

a) Temperature: +5~+35°C **b) Humidity:** 45~85% c) Pressure: 86~106KPa

the SPL should be in ±10dBA compared with initial one.



Acoustic Product Specification

Product Number: WST-1203UX



Release | Revision: D/2019

CONTENTS

This document contains the technical specifications for the electromagnetic buzzer.

Page 1

Specifications

Mechanical Characteristics

Page 2

Environment Test

Reliability Test

Page 3

Recommended Temperature Profile

Inspection Fixture

Page 4

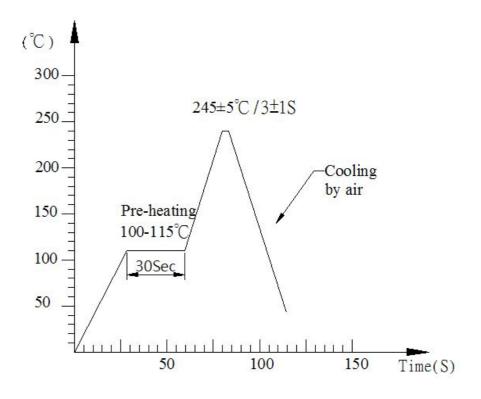
Frequency Response Curve

Page 5

Dimensions

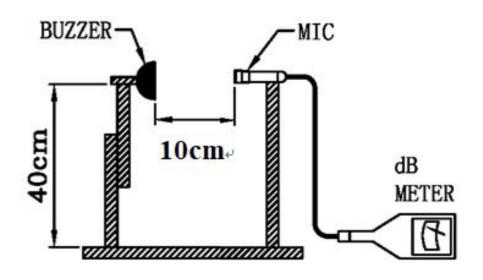
Page 6

Packing



Inspection Fixture

S.P.L. Measuring Circuit Input Signal: 3.0 VDC



Mic: RION S.P.L meter UC30 or equivalent



Acoustic Product Specification

Product Number: WST-1203UX



Release | Revision: D/2019

CONTENTS

This document contains the technical specifications for the electromagnetic buzzer.

Page 1

Specifications

Mechanical Characteristics

Page 2

Environment Test

Reliability Test

Page 3

Recommended Temperature Profile

Inspection Fixture

Page 4

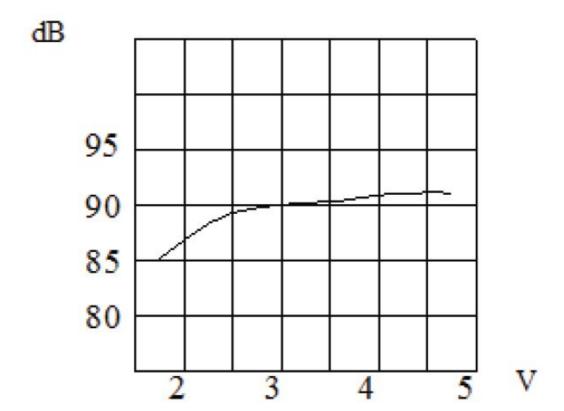
Frequency Response Curve

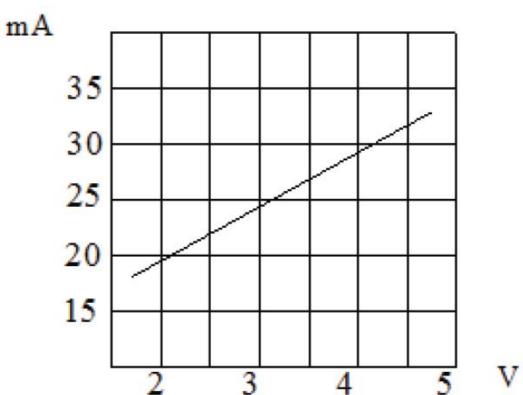
Page 5

Dimensions

Page 6

Packing









soberton inc.

WST BUZZER

Acoustic Product Specification

Product Number: WST-1203UX



Release | Revision: D/2019

CONTENTS

This document contains the technical specifications for the electromagnetic buzzer.

Page 1

Specifications

Mechanical Characteristics

Page 2

Environment Test

Reliability Test

Page 3

Recommended Temperature Profile

Inspection Fixture

Page 4

Frequency Response Curve

Page 5

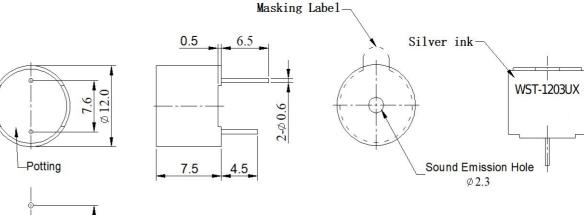
Dimensions

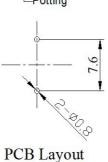
Page 6

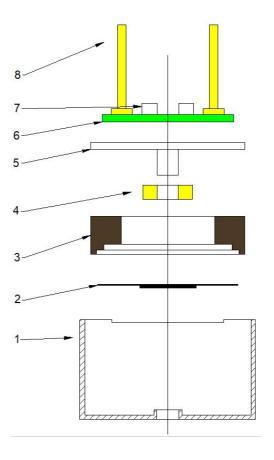
Packing

Dimensions

Tolerance: ±0.5 (unit: mm)







No.	Part Name	Material	Quantity
1	Case	PPO	1
2	Diaphragm	Ferrum	1
3	Magnet Ring	Poly + Ferrite	1
4	Coil	Copper	1
5	Core	Ferrum	1
6	PCB	Epoxy Glass Fiber Cloth + Copper	1
7	Transistor	Epoxy + Copper	2
8	PIN	Copper	2



soberton inc.

WST BUZZER

Acoustic Product Specification

Product Number: WST-1203UX



Release | Revision: D/2019

CONTENTS

This document contains the technical specifications for the electromagnetic buzzer.

Page 1

Specifications

Mechanical Characteristics

Page 2

Environment Test

Reliability Test

Page 3

Recommended Temperature Profile

Inspection Fixture

Page 4

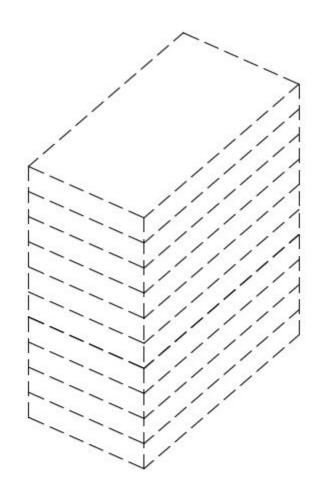
Frequency Response Curve

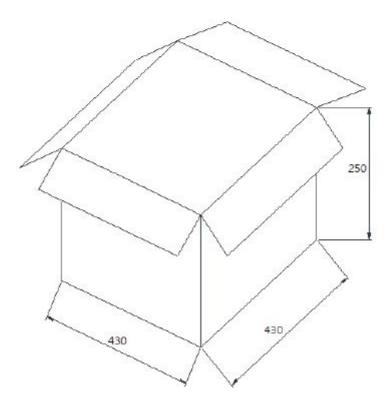
Page 5

Dimensions

Page 6

Packing





Packing Box	LxWxH (mm)	Pieces
Tray	190x190x25	100
Inner Carton	210x210x220	1,000
Outer Carton	430x430x250	4,000