

Acoustic Product Specification

Product Number: GT-0950RP3



Release | Revision: E/2018

CONTENTS

This document contains the technical specifications for the electromagnetic buzzer.

Page 1

Specifications

Mechanical Characteristics

Page 2

Environment Test

Reliability Test

Page 3

Recommended Temperature Profile

Measurement Test Circuit

Inspection Fixture

Page 4

Frequency Response Curve

Page 5

Dimensions

Page 6

Packing

Specifications			
Item	Unit	Specification	Condition
Rated Voltage	Vo-p	5.0	Vo-p
Operating Voltage	Vo-p	4.0 ~ 6.0	. ₩ L. OV
Mean Current	mA	80 Max.	At rated voltage, 3200Hz square wave, ½ duty
Coil Resistance	Ω	30 ±15%	
Sound Output	dB	89	At 10cm(A-weight free air), at rated voltage 3200Hz, square wave, ½ duty
Rated Frequency	Hz	3200	
Operating Temp	°C	-20 ~ +60	
Storage Temp	°C	-30 ~ +70	
Dimension	mm	φ 9.0×H4.3	See attached drawing
Weight	gram	0.6	
Material		PPO (Black)	
Terminal		Pin type (Plating Au)	See attached drawing
Environmental Protection Regulation		RoHS	

Test condition

Temperature: 25±2 °C **Related humidity:** 65±5% **Air pressure:** 86 -106KPa

	Mechanical Characteristics		
Item	Test condition	Evaluation standard	
Solderability	Lead terminal are immersed in rosin for 5 seconds and then immersed in the solder bath at +250±5°C for 3±1 seconds.	90% min. lead terminals shall be wet with solder. No interference in operation.	
Soldering Heat Resistance	The product follows the reflow temperature curve to test its reflow thermal stability.		
Terminal Mechanical Strength	The force of 9.8N is applied to each terminal in axial direction for 10 seconds.	No damage and cutting off.	
Vibration	The part shall be subjected to a vibration cycle of 10Hz to 55Hz to 10Hz in a period of 1 minute. Total peak amplitude shall be 1.52mm(9.3G). The vibration test shall consist of 2 hours per axis in each 3 axes (X,Y,Z). Total 6 hours.	After the test, the part shall meet specifications without any damage in appearance and performance except SPL. The SPL should be in ±10dBA compared with initial one.	
Drop Test	The part is dropped from a height of 75cm onto a 40mm thick wooden board 3 times in 3 axes (X,Y,Z). Total of 9 times.		



soberton inc.

GT MAGNETIC BUZZER

Acoustic Product Specification

Product Number: GT-0950RP3



Release | Revision: E/2018

CONTENTS

This document contains the technical specifications for the electromagnetic buzzer.

Page 1

Specifications

Mechanical Characteristics

Page 2

Environment Test

Reliability Test

Page 3

Recommended Temperature Profile

Measurement Test Circuit

Inspection Fixture

Page 4

Frequency Response Curve

Page 5

Dimensions

Page 6

Packing

	Environment Test		
Item	Test condition	Evaluation standard	
High Temp. Test	The part is placed in a chamber at $+70^{\circ}$ C for 96 hours.	After the test, the part shall meet specifications without any degradation in appearance and	
Low Temp. Test	The part is placed in a chamber at -30°C for 96 hours.		
Thermal Shock	The part shall be subjected to 10 cycles. Each cycle shall consist of: +70°C -30°C 30 min 30 min 60 min	performance except SPL. After 4 hours at +25°C, the SPL should be in ±10dBA compared with initial one.	
Temp./Humidity	The part shall be subjected to 10	cycles.	

+70°C +25°C /a b	a,b: 90~98%RH c: 80~98%RH
12±0.5hrs	C
3hrs 24 hrs	3hrs

One cycle shall be 24 hours and consist of:

Reliability Test			
Item	Test condition	Evaluation standard	
Operating Life Test	Ordinary Temperature The part shall be subjected to 96 hours of continuous operation at +25±10°C.	After the test, the part shall meet specifications without any degradation in appearance and	
	High Temperature The part shall be subjected to 72 hours of continuous operation at +60°C at 5.0V, 3200Hz applied.	performance except SPL. After 4 hours at +25°C, the SPL should be in ±10dBA compared with initial one.	
	Low Temperature The part shall be subjected to 72 hours of continuous operation at -20°C at 5.0V, 3200Hz applied.		

Standard test condition:

Cycle

a) Temperature: +5~+35°C

b) Humidity: 45~85%

c) Pressure: 86~106KPa



Acoustic Product Specification

Product Number: GT-0950RP3



Release | Revision: E/2018

CONTENTS

This document contains the technical specifications for the electromagnetic buzzer.

Page 1

Specifications

Mechanical Characteristics

Page 2

Environment Test

Reliability Test

Page 3

Recommended Temperature Profile

Measurement Test Circuit

Inspection Fixture

Page 4

Frequency Response Curve

Page 5

Dimensions

Page 6

Packing

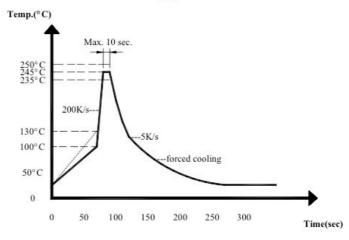
Recommended Temperature Profile for Reflow Oven

Recommendable wave soldering condition is as follows:

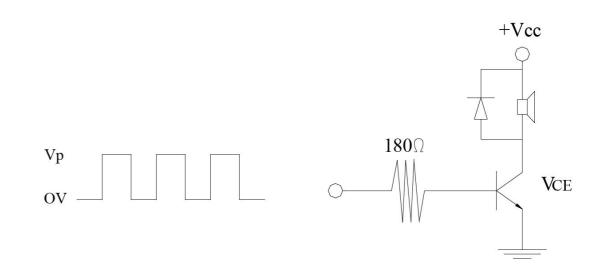
Note 1: It is requested that reflow soldering should be executed after heat of product goes down to normal temperature.

Note 2: Peak reflow temperature of 250°C maximum of 10 seconds, with a maximum duration of 40-60 seconds between 220°C and 250°C

* Wave Soldering profile of lead-free



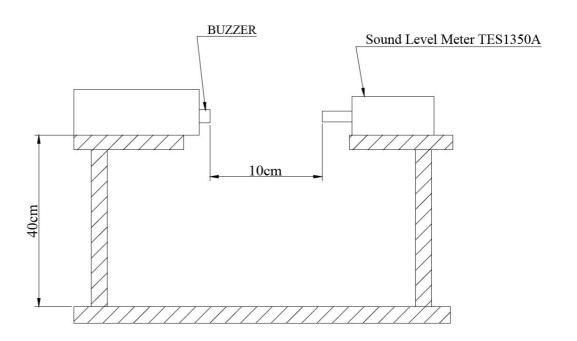
Measurement Test Circuit



Inspection Fixture

S.P.L Measuring Circuit

Input Signal : 5.0 Vo-p, square wave, $\frac{1}{2}$ duty, 3200Hz





Acoustic Product Specification

Product Number: GT-0950RP3



Release | Revision: E/2018

CONTENTS

This document contains the technical specifications for the electromagnetic buzzer.

Page 1

Specifications

Mechanical Characteristics

Page 2

Environment Test

Reliability Test

Page 3

Recommended Temperature Profile

Measurement Test Circuit

Inspection Fixture

Page 4

Frequency Response Curve

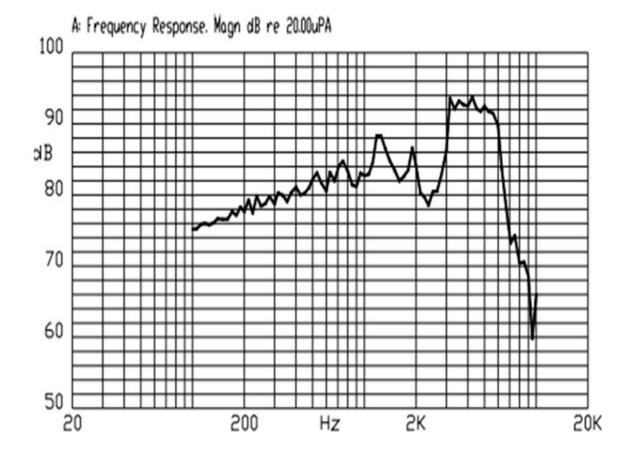
Page 5

Dimensions

Page 6

Packing

Frequency Response Curve







Acoustic Product Specification

Product Number: GT-0950RP3



Release | Revision: E/2018

CONTENTS

This document contains the technical specifications for the electromagnetic buzzer.

Page 1

Specifications

Mechanical Characteristics

Page 2

Environment Test

Reliability Test

Page 3

Recommended Temperature Profile

Measurement Test Circuit

Inspection Fixture

Page 4

Frequency Response Curve

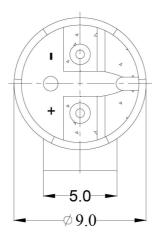
Page 5

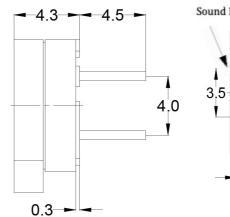
Dimensions

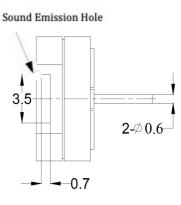
Page 6

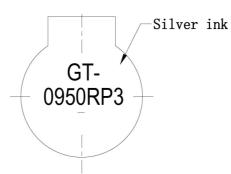
Packing

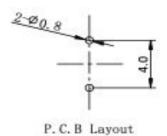
Tolerance: ±0.5 (unit: mm)

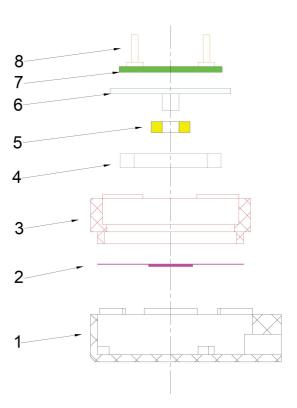












No.	Part Name	Material	Quantity
1	Case	PPO	1
2	Diaphragm	Ferrum	1
3	Case	PPO	1
4	Magnet Ring	NdFeB	1
5	Coil	Copper	1
6	Core	Ferrum	1
7	PCB	Epoxy Glass Fiber Cloth + Copper	1
8	PIN	Copper	2



Acoustic Product Specification

Product Number: GT-0950RP3



Release | Revision: E/2018

CONTENTS

This document contains the technical specifications for the electromagnetic buzzer.

Page 1

Specifications

Mechanical Characteristics

Page 2

Environment Test

Reliability Test

Page 3

Recommended Temperature Profile

Measurement Test Circuit

Inspection Fixture

Page 4

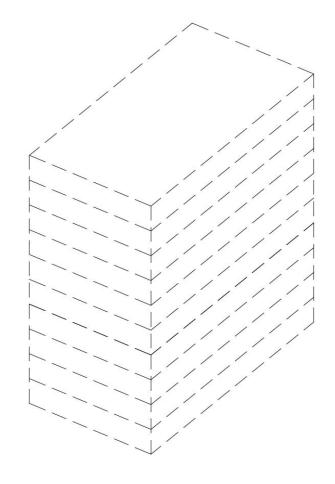
Frequency Response Curve

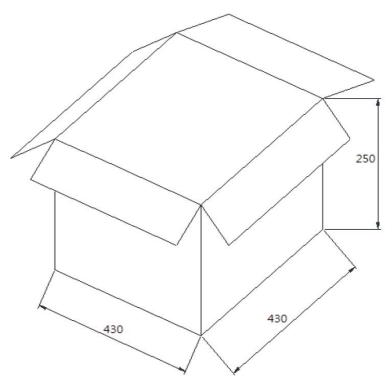
Page 5

Dimensions

Page 6

Packing





Packing Box	LxWxH(mm)	Pieces
Tray	190 x 190 x 25	100
Inner cartons	210 x 210 x 220	1,500
Outer cartons	430 x 430 x 250	6,000

6