EM ELECTRET CONDENSER MICROPHONE

Acoustic Product Specification

Product Number: EM-4015N-44



Release | Revision: B/2018

TYPE Noise Cancelling

CONTENTS

This document contains the technical specifications for the noise cancelling back electret condenser microphone.

Page 1 **Electrical Characteristics**

Page 2 Typical Frequency Response Curve Measurement Circuit

Page 3 Measurement Setup Drawing **Product External and Dimensions**

Page 4 **Exploded Drawing**

Electrical Characteristics

Sensitivity

Unit: dB Symbol: S

Condition: OdB=1V/Pa, at 1kHz

Limits: Min: -47 Center: -44 Max: -41

Output impedance

Symbol: Z out Unit: KΩ

Condition: f=1kHz

Limits: Max: 5.0

Current Consumption

Symbol: IDSS **Unit:** µA

Condition: Vcc =2.0V, RL=2.2KΩ

Limits: Max: 500

Signal to Noise Ratio

Symbol: S/N Unit: dB

Condition: at 1kHz S.P.L=1Pa (A-Weighted Curve)

Limits: Min: 55

Decreasing Voltage

Symbol: $\Delta S - VS$ Unit: dB

Condition: VCC=3.0V to 2.0V

Limits: Max: -3

Operating Voltage

Unit: V

Limits: Min: 1.0 Max: 5

Maximum input S.P.L

Unit: dB

Condition: THD<3% at kHz

Limits: Max: 110

Testing condition

Temperature: 20±2°C

Material Table

Page 5 **Temperature Conditions Reliability Test**

Page 6 **Soldering Condition** Heat Sink

Page 7 Packing Humidity: 65±5%

Air Pressure: 86~106KPa

Dimension

Ø4.0 x 1.5mm

IP Level

IP50

www.soberton.com



1

EM ELECTRET CONDENSER MICROPHONE

Acoustic Product Specification

Product Number: EM-4015N-44



Release | Revision: B/2018

TYPE Noise Cancelling

CONTENTS

This document contains the technical specifications for the noise cancelling back electret condenser microphone.

Page 1 Electrical Characteristics

Page 2

Typical Frequency Response Curve Measurement Circuit

Page 3

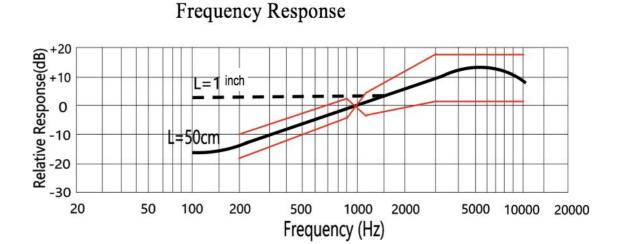
Measurement Setup Drawing Product External and Dimensions

Page 4

Exploded Drawing

Typical Frequency Response Curve

Frequency Response

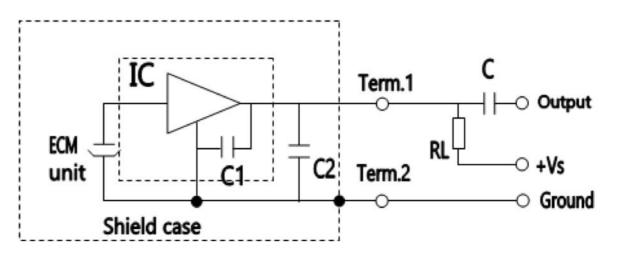


Standard Test Fixture

Frequency(Hz)	Lower Limit(dB)	Upper Limit(dB)
200	-18	-10
800	-6	+2
1000	0	0
1200	-4	+4
3000	+2	+18
5000	+2	+18
10000	+2	+18

Measurement Circuit

 $RL = 2.2K\Omega$ VS = 2.0V C1 = 10pF C2 = 33pF C = 1 μ F



Material Table

Page 5 Temperature Conditions Reliability Test

Page 6 Soldering Condition Heat Sink

Page 7 Packing



EM ELECTRET CONDENSER MICROPHONE

Acoustic Product Specification

Product Number: EM-4015N-44



Release | Revision: B/2018

TYPE Noise Cancelling

CONTENTS

This document contains the technical specifications for the noise cancelling back electret condenser microphone.

Page 1 Electrical Characteristics

Page 2

Typical Frequency Response Curve Measurement Circuit

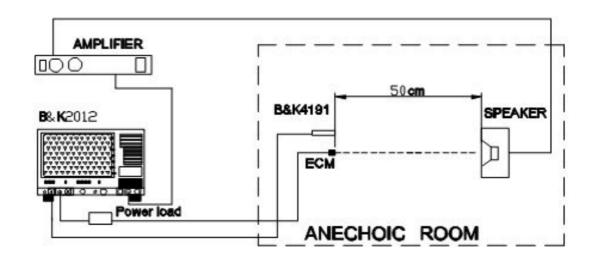
Page 3

Measurement Setup Drawing Product External and Dimensions

Page 4


Exploded Drawing

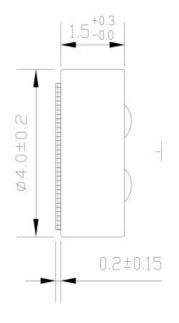
Measurement Setup Drawing



Product External and Dimension

Unit: mm



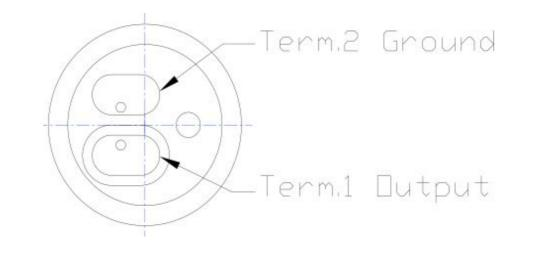


Material Table

Page 5 Temperature Conditions Reliability Test

Page 6 Soldering Condition Heat Sink

Page 7 Packing





m lu.

soberton inc.

EM ELECTRET CONDENSER MICROPHONE

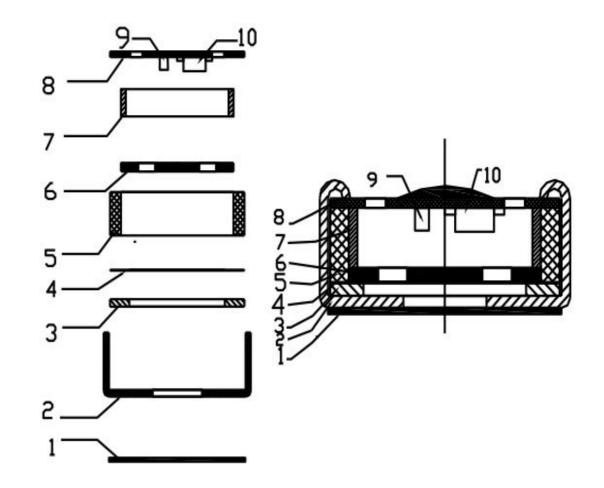
Acoustic Product Specification

Product Number: EM-4015N-44



Release | Revision: B/2018

Exploded Drawing and Material Table



ТҮРЕ	No.	Part Name	Material	Quantity	Remark
Noise Cancelling	1	Dustproof	Non-weave cloth	1	
CONTENTS		Gauze			
This document contains the technical specifications for the noise cancelling	2	Case	AI & Mg Alloy	1	
back electret condenser microphone.	3	Diaphragm		1	
Page 1 Electrical Characteristics	4	Spacer		1	
Page 2	5	Chamber		1	
Typical Frequency Response Curve Measurement Circuit	6	Electret Plate		1	
Page 3	7	Copper Ring		1	
Measurement Setup Drawing Product External and Dimensions	8	РСВ	FR-4	1	
Page 4	9	Capacitors		1	33pF
Exploded Drawing Material Table	10	FET	Built in capacitor	1	10pF
Page 5 Temperature Conditions Reliability Test					
Page 6 Soldering Condition Heat Sink					
Page 7 Packing					



EM ELECTRET CONDENSER MICROPHONE

Acoustic Product Specification

Product Number: EM-4015N-44



Release | Revision: B/2018

TYPE Noise Cancelling

CONTENTS

This document contains the technical specifications for the noise cancelling back electret condenser microphone.

Page 1 Electrical Characteristics

Page 2 Typical Frequency Response Curve Measurement Circuit

Page 3 Measurement Setup Drawing Product External and Dimensions

Page 4 Exploded Drawing

Temperature Conditions

Operating Temperature Range

-40°C~+85°C

Storage Temperature Range

-40°C~+85°C

Reliability Test

After each of the following tests, the sensitivity of the microphone should be within ±3dB of initial sensitivity after 3 hours of conditioning at 20°C.

Vibration Test

Frequency: 10Hz~55Hz

Amplitude: 1.52mm

Change of Frequency: 1 octave/min

2 hours in each of axis

High Temperature Test

+85°C for 240 hours.

Low Temperature Test

-40°C for 240 hours.

Humidity Test

85%~95%RH, +60°C for 240 hours.

Thermal Shock Test

-40°C, 30 minutes \leftrightarrow +80°C, 30 minutes, repeated 32 cycles \rightarrow room temperature, 3 hours.

Temperature Cycles

Packing Drop Test

Height: 1.5m

Procedure: 5 times from each of axis

Electrostatic Discharge Tested to IEC61000-4-2 Level 3:

Material Table

Page 5

Temperature Conditions Reliability Test

Page 6 Soldering Condition Heat Sink

Page 7 Packing a)Contact Discharge

The microphone shall operate normally after 10 discharges to is 6KV DC and the discharge network is 150pF and 330Ω .

b)Air Discharge

The microphone shall operate normally after 10 discharges to is 8KV DC and the discharge network is 150 pF and 330Ω .



EM ELECTRET CONDENSER MICROPHONE

Acoustic Product Specification

Product Number: EM-4015N-44



Release | Revision: B/2018

TYPE Noise Cancelling

CONTENTS

This document contains the technical specifications for the noise cancelling back electret condenser microphone.

Page 1 Electrical Characteristics

Page 2 Typical Frequency Res

Typical Frequency Response Curve Measurement Circuit

Page 3

Measurement Setup Drawing Product External and Dimensions

Page 4

Exploded Drawing

Soldering Condition

We suggest using anti-static welding machine which can control soldering temperature automatically.

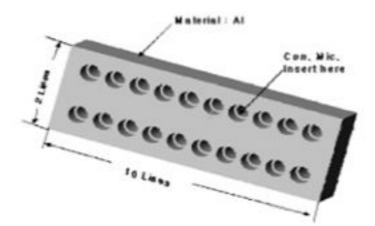
Soldering temperature should be controlled under 320°C and soldering time for each terminal should be 1~2 seconds.

Microphone should be fixed on the metal block (heat sink), which has high radiation effects, and heat sink shall contact with MIC tightly.

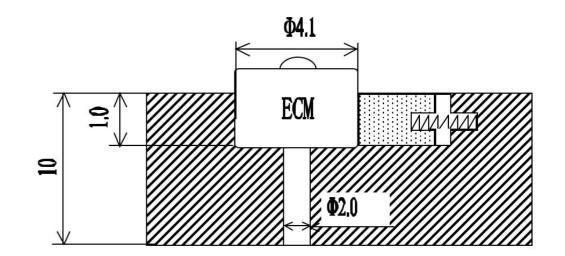
Microphone may easily be destroyed by the static electricity. The countermeasure for eliminating the static electricity shall be by grounding the worktable and operator.

Heat Sink

Shape of heat sink



Shape of hole at fixed part



Material Table

Page 5 Temperature Conditions Reliability Test

Page 6 Soldering Condition Heat Sink

Page 7 Packing



EM ELECTRET CONDENSER MICROPHONE

Acoustic Product Specification

Product Number: EM-4015N-44



Release | Revision: B/2018

TYPE Noise Cancelling

CONTENTS

This document contains the technical specifications for the noise cancelling back electret condenser microphone.


Page 1 Electrical Characteristics

Page 2 Typical Frequency Response Curve Measurement Circuit

Page 3 Measurement Setup Drawing Product External and Dimensions

Page 4 Exploded Drawing Material Table

Packing



Details

Dimension: (length x width x height) unit: mm

Anti-Static Bag: $80 \times 80 \times 2mm$ Small Packet: $80 \times 80 \times 10mm$ Middle Box: $175 \times 85 \times 50mm$ Carton Size: $550 \times 230 \times 235mm$

Quantity and Weight

Page 5

Temperature Conditions Reliability Test

Page 6 Soldering Condition Heat Sink

Page 7 Packing Small Box: 100 pcs MIddle Box: 1,000 pcs Carton: 30,000 pcs 1PC: 0.1g Net Weight: 3.0kg Gross Weight: 7.0kg





7