will////willing soberton inc. WT BUZZER

Acoustic Product Specification

Product Number: WT-1205



Release | Revision: C/2018

CONTENTS

This document contains the technical specifications for the electromagnetic buzzer.

Page 1 Specifications

Mechanical Characteristics

Page 2 Environment Test

Reliability Test

Page 3 Recommended Temperature Profile

Measurement Test Circuit

Inspection Fixture

	Spe	ecifications	
ltem	Unit	Specification	Condition
Rated Voltage	Vo-p	5.0	Vo-p
Operating Voltage	Vo-p	4.0 ~ 6.0	↓ _ ov
Mean Current	mA	50 Max	At rated voltage
Coil Resistance	Ω	47 ±7	
Sound Output	dB	87	At 10cm at rated voltage
Rated Frequency	Hz	2400	Vo-p= ½ duty, square wave
Operating Temp	°C	-20 ~ +70	
Storage Temp	°C	-30 ~ +80	
Dimension	mm	Ø12.0×H9.5	See attached drawing
Weight	gram	2.0	
Material		PBT	
Terminal		PIN Type (Plating Sn)	See attached drawing
Environmental Protection Regulation		RoHS	

Test condition:

Temperature: +25±2 °C **Related humidity:** 65±5% **Air pressure:** 86-106KPa

Mechanical Characteristics			
Item	Test condition	Evaluation standard	
Solderability	Lead terminals are immersed in the solder bath at $+250\pm5$ °C for 3 ± 1 seconds.	90% min. lead terminals shall be wet with solder.	
Soldering Heat Resistance	The product follows the reflow temperature curve to test its reflow thermal stability.	No interference in operation.	
Terminal Mechanical Strength	The force of 9.8N is applied to each terminal in axial direction for 10 seconds.	No damage and cutting off	

Page 4 Frequency Response Curve Page 5 Dimensions Page 6	Vibration	The part shall be subjected to a vibration cycle of 10Hz to 55Hz to 10Hz in a period of 1 minute. Total peak amplitude shall be 1.52mm(9.3G). The vibration test shall consist of 2 hours per axis in each three axes(X,Y,Z). A total 6 hours.	After the test, the part shall meet specifications without any damage in appearance and performance except SPL. The SPL should be in ±10dBA compared with initial
Packing	Drop Test	The part is dropped from a height of 75cm onto a 40mm thick wooden board 3 times in 3 axes (X,Y,Z). A total of 9 times.	one.

www.soberton.com



1

will/lim soberton inc. wt buzzer

Acoustic Product Specification

Product Number: WT-1205



Release | Revision: C/2018

CONTENTS

This document contains the technical specifications for the electromagnetic buzzer.

Page 1 Specifications

Mechanical Characteristics

Page 2 Environment Test

Reliability Test

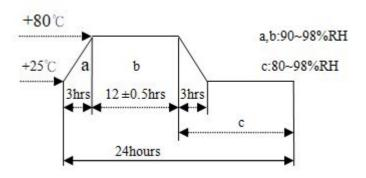
Page 3 Recommended Temperature Profile

Measurement Test Circuit

Inspection Fixture

Environment Test			
Item	Test condition	Evaluation standard	
High Temp. Test	The part is placed in a chamber at +80°C for 96 hours.	After the test, the part shall meet specifications without any degradation in appearance and performance except	
Low Temp. Test	The part is placed in a chamber at -30°C for 96 hours.		
Thermal Shock	The part shall be subjected to 10 cycles. Each cycle shall consist of: +80°C -30°C -30°C -30 min 60 min	SPL. After 4 hours at +25°C, the SPL should be in ±10dBA compared with initial one.	

Temp./Humidity Cycle The part shall be subjected to 10 cycles. One cycle shall be 24 hours and consist of:



Reliability Test			
ltem	Test condition	Evaluation standard	
Operating Life Test	Ordinary Temperature The part shall be subjected to 72 hours of continuous operation at +25°C±10°C, at 5.0V, 2400Hz applied	After the test, the part shall meet specifications without any degradation in appearance and performance except	
	High Temperature The part shall be subjected to 72 hours of continuous operation at +70°C at 5.0 V, 2400Hz applied.	SPL. After 4 hours at +25°C, the SPL should be in ±10dBA compared with initial one.	
	Low Temperature The part shall be subjected to 72 hours of continuous		

operation at -20°C

at 5.0V, 2400Hz applied.

Page 4 Frequency Response Curve

Page 5 Dimensions

Page 6 Packing

Standard test condition:

a) Temperature: +5~+35°C

b) Humidity: 45~85%

c) Pressure: 86~106KPa

www.soberton.com



will with soberton inc.

Acoustic Product Specification

Product Number: WT-1205

Release | Revision: C/2018

CONTENTS

This document contains the technical specifications for the electromagnetic buzzer.

Page 1 Specifications

Mechanical Characteristics

Page 2 Environment Test

Reliability Test

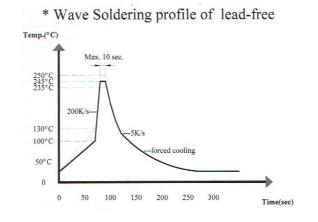
Page 3 Recommended Temperature Profile

Measurement Test Circuit

Inspection Fixture

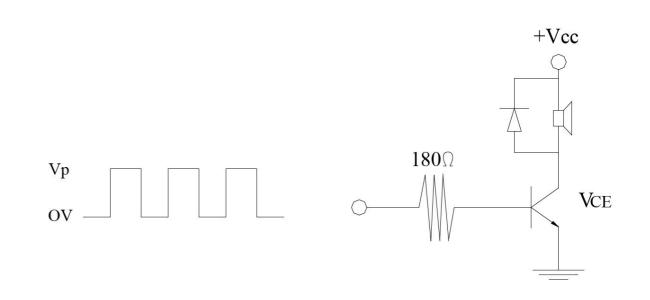
Recommended Wave Soldering Temperature Curve

RECOMMENDED TEMPERATURE PROFILE



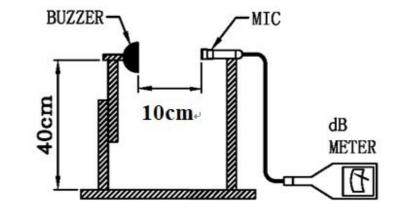
Recommendable wave soldering condition is as follows: Note 1: It is requested that wave soldering should be executed after heat of product goes down to normal temperature. Note 2: Peak wave temperature of 235°C maximum of 10 seconds.

Measurement Test Circuit



Inspection Fixture

S.P.L Measuring Circuit Input Signal: 5 Vo-p, square wave, ½ duty, 2400 Hz



Page 4 Frequency Response Curve

Page 5 Dimensions

Page 6 Packing Mic: RION S.P.L meter UC30 or equivalent

S.G: Hewlett Packard 33120A Function Generator or equivalent



3

will with soberton inc.

Acoustic Product Specification

Product Number: WT-1205



Release | Revision: C/2018

CONTENTS

This document contains the technical specifications for the electromagnetic buzzer.

Page 1 Specifications

Mechanical Characteristics

Page 2 Environment Test

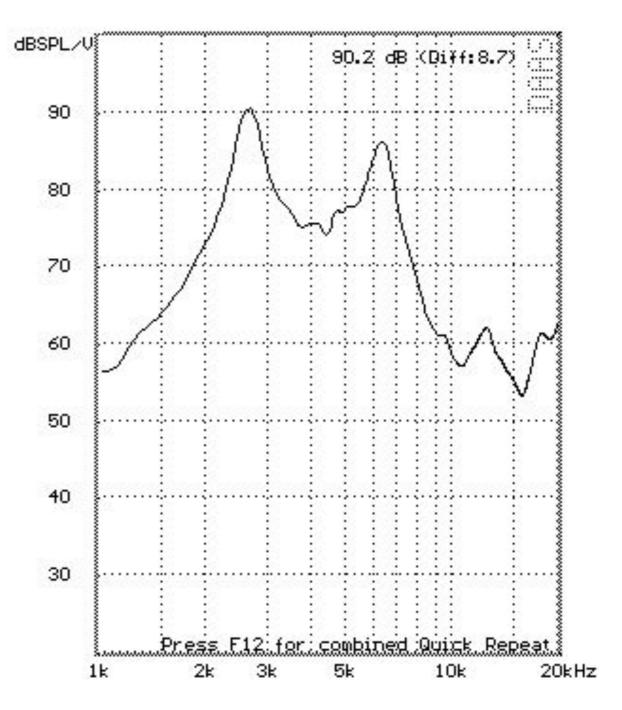
Reliability Test

Page 3 Recommended Temperature Profile

Measurement Test Circuit

Inspection Fixture

Typical Frequency Response Curve



Page 4 Frequency Response Curve

Page 5 Dimensions

Page 6 Packing

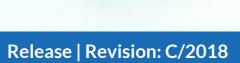
www.soberton.com



11 soberton inc. **WT BUZZER**

Acoustic Product Specification

Product Number: WT-1205



CONTENTS

This document contains the technical specifications for the electromagnetic buzzer.

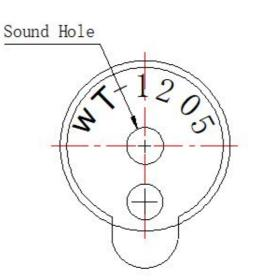
Page 1 Specifications

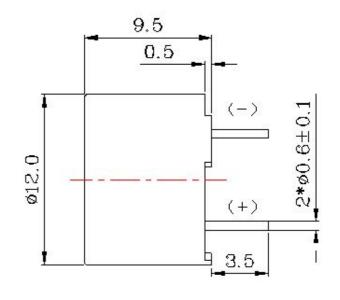
Mechanical Characteristics

Page 2 **Environment Test**

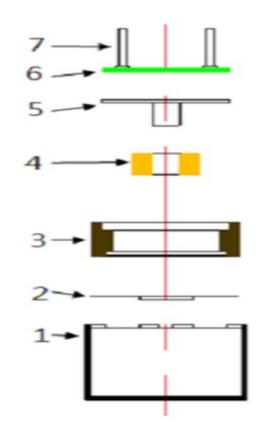
Dimensions

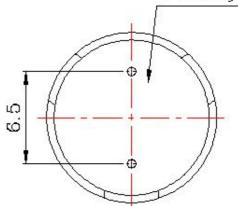
Tolerance: ±0.5 (unit: mm)

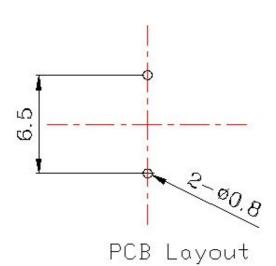




Potting







Reliability Test	No.	Part Name	Material	Quantity
Page 3 Recommended Temperature	1	Cover	PBT	1
Profile	2	Diaphragm	Iron	1
Measurement Test Circuit	3	Magnet	Nylon + Iron	1
Inspection Fixture	4	Coil	Copper	1
Page 4 Frequency Response Curve	5	Core	Iron	1
Page 5	6	PCB	Epoxy Glass Fiber Cloth + Copper	1
Dimensions	7	PIN	Copper	2
Page 6 Packing				

www.soberton.com



will with soberton inc.

Acoustic Product Specification

Product Number: WT-1205



Release | Revision: C/2018

CONTENTS

This document contains the technical specifications for the electromagnetic buzzer.

Page 1 Specifications

Mechanical Characteristics

Page 2 Environment Test

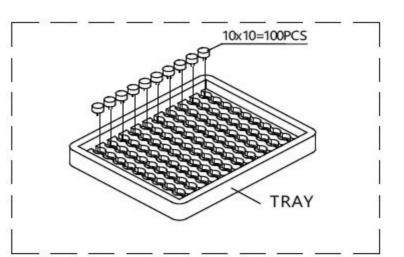
Reliability Test

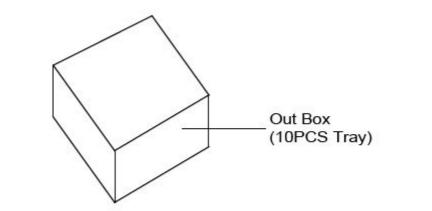
Page 3 Recommended Temperature Profile

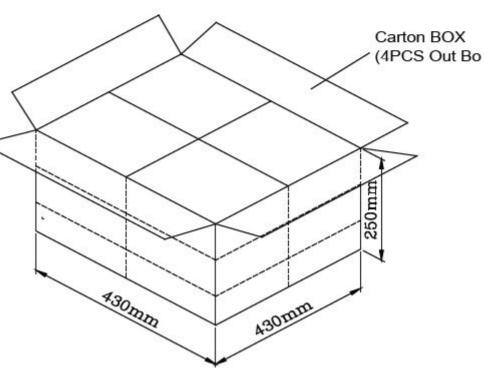
Measurement Test Circuit

Inspection Fixture

Packing







packing box	L x W x H (mm)	pleces
Tray	190 x 190 x 25	1 x 100 = 100pcs
Out box	210 x 210 x 220	10 x 100 = 1,000pcs
Carton box	430 x 430 x 250	4 x 1000 = 4,000 pcs

Page 4 Frequency Response Curve

Page 5 Dimensions

Page 6 Packing

www.soberton.com



6