

GT MAGNETIC BUZZER

Acoustic Product Specification

Product Number: GT-0601A



Release | Revision: B/2018

CONTENTS

This document contains the technical specifications for the magnetic buzzer.

Page 1

Specifications

Mechanical Characteristics

Page 2

Environment Test

Reliability Test

Page 3

Measuring Method (Speaker Mode)

Recommended Temperature Profile

Page 4

Frequency Response Curve

Inspection Fixture

Page 5

Dimensions

Page 6

Packing

Specifications			
Item	Unit	Specification Condition	
Rated Voltage	Vo-p	1.5 Vo-p	
Operating Voltage	Vo-p	1.0 ~ 3.0 • • • • • • • • • • • • • • • • • • •	
Mean Current	mA	80 Max. At rated voltage 3.0KHz, square wave, ½ duty	
Coil Resistance	Ω	6±1	
Sound Pressure Level	dB	70 At 10cm at rated voltage	
Oscillation Frequency	Hz	3000	
Operating Temp	°C	-20 ~ +60	
Storage Temp	°C	-30 ~ +70	
Dimension	mm	φ6.6 × H3.5 See dimension	
Weight	gram	0.4	
Housing Material		PPO(Black)	
Terminal		Pin type (Plating Au)	
Environmental Protection Regulation		RoHS	

Test condition:

Temperature: +25±2 °C **Related humidity:** 65±5% Air Pressure: 86 ~ 106KPa

	Mechanical Characteristics		
Item	Test condition	Evaluation standard	
Solderability	Lead terminals are immersed in rosin for 5 seconds and then immersed in the solder bath at +250±5°C for 3±1 seconds.	90% min. lead terminals shall be wet with solder. (Except the edge of terminal)	
Soldering Heat Resistance	The product follows the reflow temperature curve to test its reflow thermal stability.	No interference in operation.	
Terminal Mechanical Strength	The force of 9.8N is applied to each terminal in axial direction for 10 seconds.	No damage and cutting off.	
Vibration	The buzzer shall be measured after a vibration of amplitude of 1.5mm with 10Hz to 55Hz band of vibration frequency is applied to each of 3 perpendicular directions for 2 hours.	The value of oscillation frequency current consumption shall be in ±10% compared with initial ones. The SPL should be in	
Drop Test	The part is dropped from a height of 75cm onto a 40mm thick wooden board 3 times in 3 axes(X,Y,Z). A total of 9 times.	±10dB compared with initial one.	



GT MAGNETIC BUZZER

Acoustic Product Specification

Product Number: GT-0601A



Release | Revision: B/2018

CONTENTS

This document contains the technical specifications for the magnetic buzzer.

Page 1

Specifications

Mechanical Characteristics

Page 2

Environment Test

Reliability Test

Page 3

Measuring Method (Speaker Mode)

Recommended Temperature Profile

Page 4

Frequency Response Curve

Inspection Fixture

Page 5

Dimensions

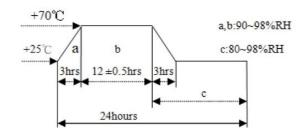
Page 6

Packing

Environment Test			
Item	Test condition	Evaluation standard	
High temp. test	The part is placed in a chamber at +70°C for 96 hours.	After the test, the part shall meet specifications without any degradation in appearance and performance except SPL.	
Low temp. test	The part is placed in a chamber at -30°C for 96 hours.		
Thermal Shock	The part shall be subjected to 10 cycles. Each cycle shall consist of +70°C -30°C 30 min 30 min	After 4 hours at 25°C, the SPL should be in ±10dB compared with initial one.	

Temp / Humidity cycle test

The part shall be subjected to 10 cycles. Shall be 24 hours and shall consist of:



Reliability Test

Item	Test condition	Evaluation standard
Operating Life Test	1. Ordinary Temperature	After the test, the part

The part shall be subjected to 96 hours of continuous operation at +25°C±10°C.

2. High Temperature The part shall be subjected to 72 hours of continuous operation at +60°C at 1.5V, 3000 Hz applied

3. Low Temperature The part shall be subjected to 72 hours of continuous operation at -20°C at 1.5V, 3000 Hz applied

shall meet specifications without any degradation in appearance and performance except SPL. After 4 hours at $+25^{\circ}$ C, the SPL should be in±10dBA compared with initial one.

Standard test condition:

a) Temperature: +5~+35°C

b) Humidity: 45~85%

c) Pressure: 86~106KPa



GT MAGNETIC BUZZER

Acoustic Product Specification

Product Number: GT-0601A



Release | Revision: B/2018

CONTENTS

This document contains the technical specifications for the magnetic buzzer.

Page 1

Specifications

Mechanical Characteristics

Page 2

Environment Test

Reliability Test

Page 3

Measuring Method (Speaker Mode)

Recommended Temperature Profile

Page 4

Frequency Response Curve

Inspection Fixture

Page 5

Dimensions

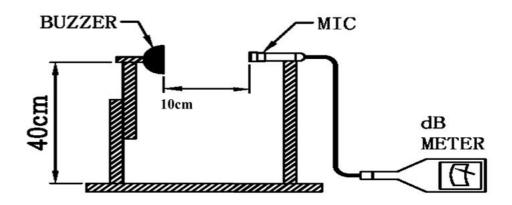
Page 6

Packing

Measuring Method (Speaker Mode)

S.P.L Measuring Circuit

Input Signal: 1.5 Vo-p, Square Wave, ½ duty, 3000 Hz



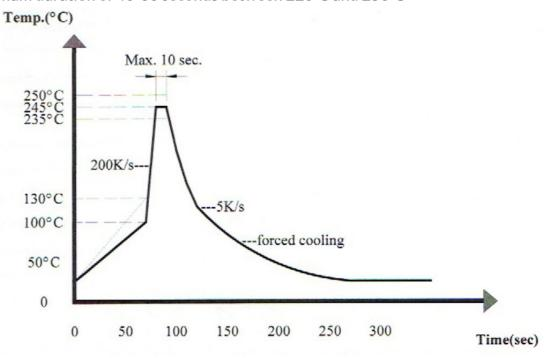
MIC: RION S.P.L meter UC30 or equivalent S.G: Hewlett Packard 33120A Function Generator or equivalent

Recommended Temperature Profile for Reflow Oven

Recommendable wave soldering condition is as follows:

Note 1: It is requested that reflow soldering should be executed after heat of product goes down to normal temperature.

Note 2: Peak reflow temperature of 250°C maximum of 10 seconds, with a maximum duration of 40-60 seconds between 220°C and 250°C





GT MAGNETIC BUZZER

Acoustic Product Specification

Product Number: GT-0601A



Release | Revision: B/2018

CONTENTS

This document contains the technical specifications for the magnetic buzzer.

Page 1

Specifications

Mechanical Characteristics

Page 2

Environment Test

Reliability Test

Page 3

Measuring Method (Speaker Mode)

Recommended Temperature Profile

Page 4

Frequency Response Curve

Inspection Fixture

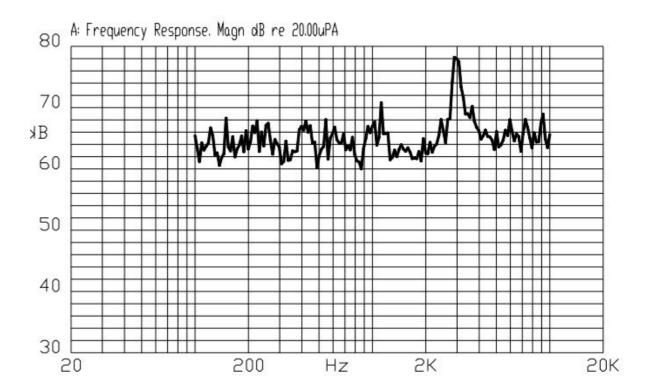
Page 5

Dimensions

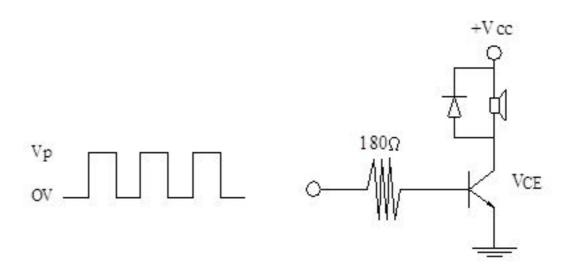
Page 6

Packing

Frequency Response Curve



Inspection Fixture





soberton inc.

GT MAGNETIC BUZZER

Acoustic Product Specification

Product Number: GT-0601A



Release | Revision: B/2018

CONTENTS

This document contains the technical specifications for the magnetic buzzer.

Page 1

Specifications

Mechanical Characteristics

Page 2

Environment Test

Reliability Test

Page 3

Measuring Method (Speaker Mode)

Recommended Temperature Profile

Page 4

Frequency Response Curve

Inspection Fixture

Page 5

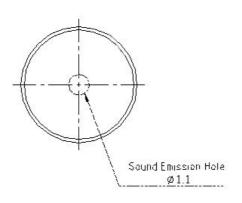
Dimensions

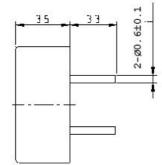
Page 6

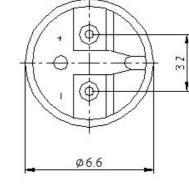
Packing

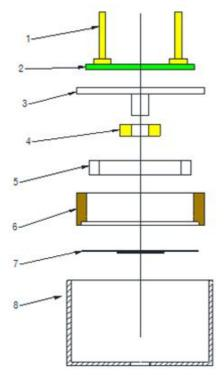
Dimensions

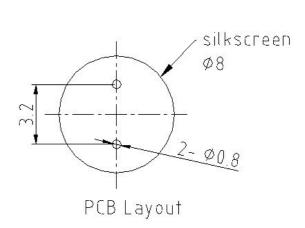
Tolerance: ±0.5 (unit: mm)











No.	Part Name	Material	Quantity
1	PIN	Copper	2
2	PCB	Epoxy Glass Fiber Cloth + Copper	1
3	Core	Ferrum	1
4	Coil	Copper	1
5	Magnet Ring	NdFeB	1
6	Copper Collar	Copper	1
7	Diaphragm	Ferrum	1
8	Case	PPO	1



soberton inc.

GT MAGNETIC BUZZER

Acoustic Product Specification

Product Number: GT-0601A



Release | Revision: B/2018

CONTENTS

This document contains the technical specifications for the magnetic buzzer.

Page 1

Specifications

Mechanical Characteristics

Page 2

Environment Test

Reliability Test

Page 3

Measuring Method (Speaker Mode)

Recommended Temperature Profile

Page 4

Frequency Response Curve


Inspection Fixture

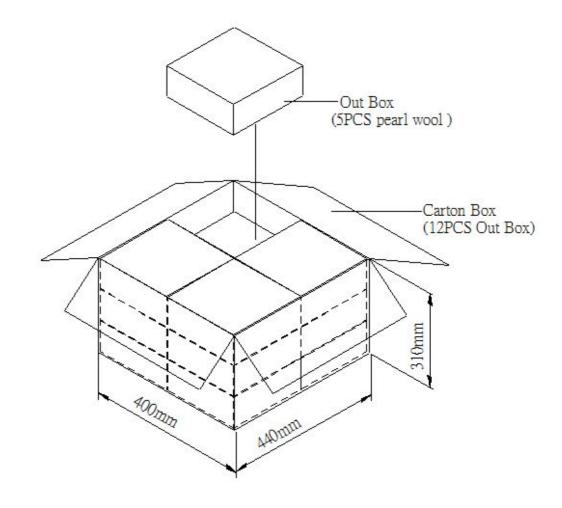
Page 5

Dimensions

Page 6

Packing





Details		
	Size (mm)	Quantity (pcs)
Pearl wool	184 x 184 x 10	225
Small box	200 x 190 x 100	1,125
Big box	440 x 400 x 310	13,500